OKLAHOMA HORSE RACING COMMISSION
STATISTICAL REPORT OF OPERATIONS
REMINGTON PARK – THOROUGHBRED RACE MEETING
AUGUST 6, 2004 THROUGH
DECEMBER 5, 2004



Jeff A. McMahan State Auditor and Inspector

February 4, 2005

# TO THE MEMBERS OF THE OKLAHOMA HORSE RACING COMMISSION

Transmitted herewith is the Statistical Report of Operations for Remington Park – Thoroughbred Race Meeting August 6, 2004 through December 5, 2004, which is the result of our monitoring and data accumulation.

We wish to take this opportunity to express our appreciation for the assistance and cooperation extended to our office during this time.

The Office of the State Auditor and Inspector is committed to serve the public interest by providing independent oversight and to issue reports that serve as a management tool to the state to ensure a government which is accountable to the people of the State of Oklahoma.

Sincerely,

JEFF A. McMAHAN

State Auditor and Inspector

y A. Me Mahan

#### OKLAHOMA HORSE RACING COMMISSION STATISTICAL REPORT OF OPERATIONS REMINGTON PARK – THOROUGHBRED RACE MEETING AUGUST 6, 2004 Through DECEMBER 5, 2004

### **TABLE OF CONTENTS**

	Page#
STATE AUDITOR AND INSPECTOR LETTER	ii
INTRODUCTORY COMMENTS	iii
DISTRIBUTION SUMMARY OF NET WAGERED	2
DISTRIBUTION SUMMARY OF NET WAGERED - LIVE DAYS	3
DISTRIBUTION SUMMARY OF NET WAGERED - SIMULCAST DAYS	4
DISTRIBUTION SUMMARY OF NET WAGERED - GUEST FACILITIES	5
NET WAGERED BY POOL	6
NET WAGERED BY BREED	7
NUMBER OF RACES BY BREED	8
OTHER STATISTICAL INFORMATION	9
PRIOR YEAR COMPARISON OF DISTRIBUTION SUMMARY OF NET WAGERED	10
PRIOR YEAR COMPARISON OF NET WAGERED BY POOL	11
PRIOR YEAR COMPARISON OF NET WAGERED BY BREED	12
PRIOR YEAR COMPARISON OF NUMBER OF RACES BY BREED	13
PRIOR YEAR COMPARISON OF OTHER STATISTICAL INFORMATION	14
Endnotes	15
Appendix	16



Jeff A. McMahan State Auditor and Inspector

## TO THE MEMBERS OF THE OKLAHOMA HORSE RACING COMMISSION

We compiled the information presented in this report from the statistical data obtained from the American Tote Company located at Remington Park for the Thoroughbred Race Meeting for August 6, 2004 through December 5, 2004.

We were not engaged to perform an audit in accordance with generally accepted auditing standards, the objective of which would be the expression of an opinion on specified elements or accounts. Accordingly, we do not express such an opinion. This report relates only to the procedures specified above and does not extend to any financial statements of the racetracks taken as a whole.

In planning and performing these procedures, we considered the internal control structure of the pari-mutuel departments; however, our procedures were substantially less in scope than the procedures we would have applied if we had been engaged to express an opinion on the internal control. Accordingly, we do not express an opinion on their internal control structure. Sincerely,

JEFF A. McMAHAN

State Auditor and Inspector

January 14, 2004

### **INTRODUCTORY COMMENTS**

Statistical data and information contained herein are for presentation purposes only. Summations may differ due to rounding.

Statistical data compiled for this report is presented as a summary of wagers (handle), distribution of fees, commissions, and purses for each race meeting by association or fair. This compilation of statistical data does not purport to replace any association or independent auditor's end-of-meet conclusions.

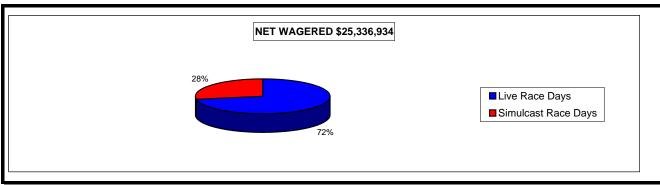
Data contained in this report was compiled from the American Tote Company located at Remington Park.

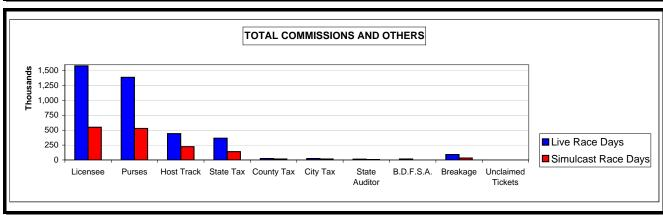
Reference notes behind titles (See Note) indicate clarifying data in the Endnotes of this report.

A glossary of report terms, titles, and headings can be found in the Appendix.

#### OKLAHOMA HORSE RACING COMMISSION STATISTICAL REPORT OF OPERATIONS REMINGTON PARK - THOROUGHBRED RACE MEETING DISTRIBUTION SUMMARY OF NET WAGERED AUGUST 6, 2004 THROUGH DECEMBER 5, 2004

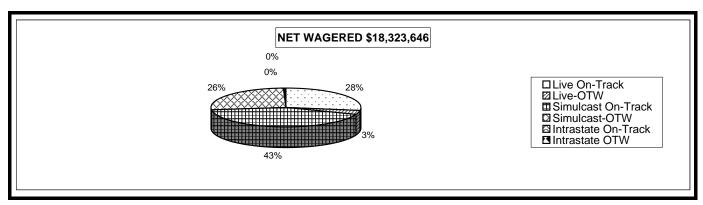
	Live Days	Simulcast Days	Total	Guest Facilities (See Note 1)	Grand Total
NET WAGERED	\$18,323,646.00	\$7,013,288.00	\$25,336,934.00	\$17,989,079.00	\$43,326,013.00
COMMISSIONS:					
Licensee	1,578,409.33	548,439.66	2,126,848.99	367,543.61	2,494,392.60
Purses	1,386,369.88	528,365.27	1,914,735.15	265,357.97	2,180,093.12
Host Track	441,127.08	222,892.88	664,019.96	0.00	664,019.96
State Tax	365,376.50	140,156.49	505,532.99	67,846.16	573,379.15
County Tax (See Note 4)	24,590.84	16,244.30	40,835.14	0.00	40,835.14
City Tax See Note 4)	24,590.84	16,244.30	40,835.14	0.00	40,835.14
State Auditor	13,179.48	7,005.09	20,184.57	0.00	20,184.57
Breeding Development Fund					
Special Account (B.D.F.S.A.)	16,742.16	11.40	16,753.56	11,158.73	27,912.29
OTHERS:					
Breakage	90,965.55	32,263.87	123,229.42	0.00	123,229.42
Unclaimed Tickets (See Note 3)	0.00	0.00	0.00	0.00	0.00
TOTAL COMMISSIONS					
AND OTHERS:	3,941,351.66	1,511,623.26	5,452,974.92	\$711,906.47	\$6,164,881.39
NET PAID TO THE PUBLIC	\$14,382,294.34	\$5,501,664.74	\$19,883,959.08		






#### OKLAHOMA HORSE RACING COMMISSION STATISTICAL REPORT OF OPERATIONS REMINGTON PARK - THOROUGHBRED RACE MEETING DISTRIBUTION SUMMARY OF NET WAGERED-LIVE DAYS AUGUST 6, 2004 THROUGH DECEMBER 5, 2004

		Live Days										
	Live	Э	Simu	lcast	Intras	state	Grand					
	On-Track	OTW	On-Track	OTW	On-Track	OTW	Total					
NET WAGERED	\$5,061,948	\$610,982	\$7,714,840	\$4,816,352	\$82,227	\$37,297	\$18,323,646					
COMMISSIONS:												
Licensee	548,671.19	69,286.29	590,429.81	363,427.37	3,092.33	3,502.34	1,578,409.33					
Purses	396,076.38	43,433.07	598,144.68	343,735.27	2,335.95	2,644.53	1,386,369.88					
Host Track	0.00	0.00	269,553.08	158,265.13	12,189.96	1,118.91	441,127.08					
State Tax	101,238.96	12,219.64	154,296.80	96,327.04	548.12	745.94	365,376.50					
County Tax	0.00	2,749.42	0.00	21,673.58	0.00	167.84	24,590.84					
City Tax	0.00	2,749.42	0.00	21,673.58	0.00	167.84	24,590.84					
State Auditor	0.00	610.99	7,714.84	4,816.35	0.00	37.30	13,179.48					
Breeding Development Fund												
Special Account (B.D.F.S.A.)	16,627.87	0.00	0.00	0.00	114.29	0.00	16,742.16					
OTHERS:												
Breakage	36,449.74	0.00	54,058.95	0.00	456.86	0.00	90,965.55					
Unclaimed Tickets	0.00	0.00	0.00	0.00	0.00	0.00	0.00					
TOTAL COMMISSIONS												
AND OTHERS:	1,099,064.14	131,048.83	1,674,198.16	1,009,918.33	18,737.51	8,384.69	3,941,351.66					
NET PAID TO THE PUBLIC	\$3,962,883.86	\$479,933.17	\$6,040,641.84	\$3,806,433.67	\$63,489.49	\$28,912.31	\$14,382,294.34					




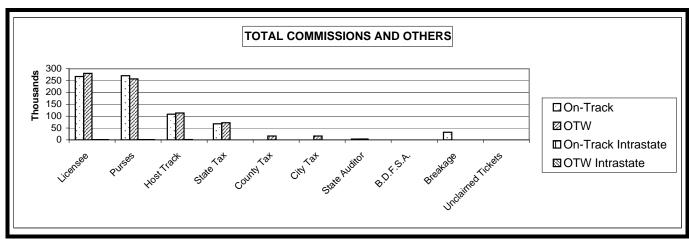


## OKLAHOMA HORSE RACING COMMISSION STATISTICAL REPORT OF OPERATIONS

# REMINGTON PARK - THOROUGHBRED RACE MEETING DISTRIBUTION SUMMARY OF NET WAGERED-SIMULCAST DAYS AUGUST 6, 2004 THROUGH DECEMBER 5, 2004

		Simulcast	Days		
	Simulca		Intrasta	ate	Grand
	On-Track	OTW	On-Track	OTW	Total
NET WAGERED	\$3,395,249.00	\$3,606,056.00	\$8,195.00	\$3,788.00	\$7,013,288.00
COMMISSIONS:					
Licensee	267,302.63	280,471.26	309.85	355.92	548,439.66
Purses	270,697.91	257,162.48	234.57	270.31	528,365.27
Host Track	108,161.84	113,395.85	1,221.55	113.64	222,892.88
State Tax	67,904.98	72,121.12	54.63	75.76	140,156.49
County Tax	0.00	16,227.25	0.00	17.05	16,244.30
City Tax	0.00	16,227.25	0.00	17.05	16,244.30
State Auditor	3,395.25	3,606.06	0.00	3.79	7,005.09
Breeding Development Fund					
Special Account (B.D.F.S.A.)	0.00	0.00	11.40	0.00	11.40
OTHERS:					
Breakage	32,222.39	0.00	41.48	0.00	32,263.87
Unclaimed Tickets	0.00	0.00	0.00	0.00	0.00
TOTAL COMMISSIONS					
AND OTHERS:	\$749,685.00	\$759,211.27	\$1,873.48	\$853.51	\$1,511,623.26
NET PAID TO THE PUBLIC	\$2,645,564.00	\$2,846,844.73	\$6,321.52	\$2,934.49	\$5,501,664.74

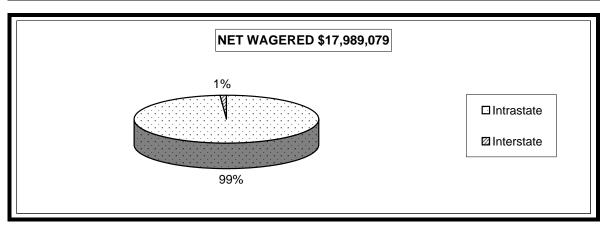


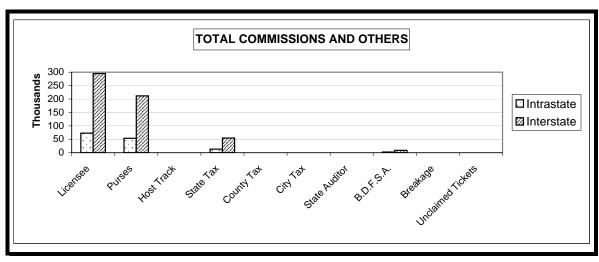


## OKLAHOMA HORSE RACING COMMISSION STATISTICAL REPORT OF OPERATIONS

# REMINGTON PARK - THOROUGHBRED RACE MEETING DISTRIBUTION SUMMARY OF NET WAGERED-GUEST FACILITIES AUGUST 6, 2004 THROUGH DECEMBER 5, 2004

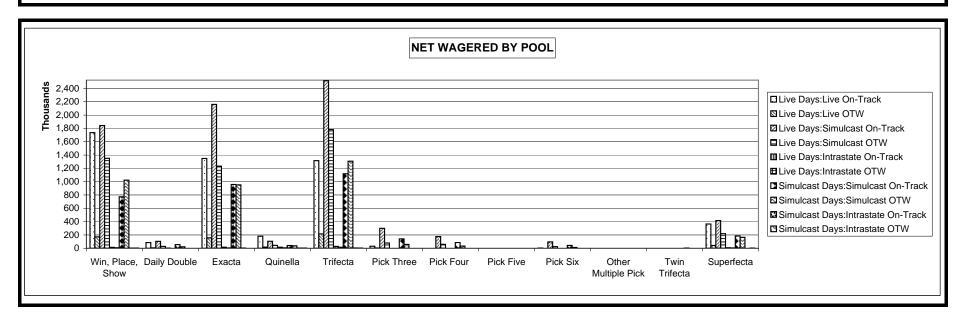
	Guest Fac (See Not		Grand
	Intrastate	Interstate	Total
NET WAGERED	\$986,050.00	\$17,003,029.00	\$17,989,079.00
COMMISSIONS:			
Licensee	72,729.18	294,814.43	367,543.61
Purses	53,731.47	211,626.50	265,357.97
Host Track	0.00	0.00	0.00
State Tax	13,147.99	54,698.17	67,846.16
County Tax	0.00	0.00	0.00
City Tax	0.00	0.00	0.00
State Auditor	0.00	0.00	0.00
Breeding Development Fund			
Special Account (B.D.F.S.A.)	2,432.76	8,725.97	11,158.73
OTHERS:			
Breakage	0.00	0.00	0.00
Unclaimed Tickets	0.00	0.00	0.00
TOTAL COMMISSIONS			
AND OTHERS:	\$142,041.40	\$569,865.07	\$711,906.47





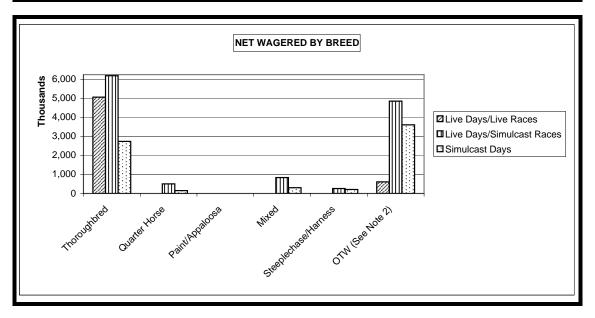
#### OKLAHOMA HORSE RACING COMMISSION STATISTICAL REPORT OF OPERATIONS REMINGTON PARK - THOROUGHBRED RACE MEETING NET WAGERED BY POOL AUGUST 6, 2004 THROUGH DECEMBER 5, 2004

			Live D	ays				Simulcas	st Days				
	Live Ra	aces	Simulcas	t Races	Intras	tate	Simulcas	t Races	Intras	tate	Tot	al	Grand
	On-Track	OTW	On-Track	OTW	On-Track	OTW	On-Track	OTW	On-Track	OTW	On-Track	OTW	Total
Win, Place, Show	\$1,736,406	\$171,120	\$1,843,941	\$1,350,543	\$13,667	\$6,863	\$772,239	\$1,022,481	\$1,358	\$615	\$4,367,611	\$2,551,622	\$6,919,233
Daily Double	85,285	5,869	103,614	27,061	1,176	52	54,197	21,867	128	0	244,400	54,849	299,249
Exacta	1,347,909	156,135	2,160,309	1,233,398	15,624	4,880	957,557	951,551	1,296	391	4,482,695	2,346,355	6,829,050
Quinella	179,925	16,625	104,363	43,225	16,101	6,547	41,208	36,109	1,612	870	343,209	103,376	446,585
Trifecta	1,315,703	215,274	2,516,115	1,782,744	27,935	14,165	1,118,610	1,307,126	3,347	1,066	4,981,710	3,320,375	8,302,085
Pick Three	30,536	3,784	299,080	77,776	0	0	140,508	58,012	0	0	470,124	139,572	609,696
Pick Four	0	0	175,370	58,527	0	0	85,190	32,684	0	0	260,560	91,211	351,771
Pick Five	0	0	0	0	0	0	0	0	0	0	0	0	0
Pick Six	1,897	77	95,492	24,010	0	0	42,121	12,483	0	0	139,510	36,570	176,080
Other Multiple Pick	0	0	0	0	0	0	0	0	0	0	0	0	0
Twin Trifecta	0	0	164	354	0	0	38	792	0	0	202	1,146	1,348
Superfecta	364,287	42,098	416,392	218,714	7,724	4,790	183,581	162,951	454	846	972,438	429,399	1,401,837
NET WAGERED	\$5,061,948	\$610,982	\$7,714,840	\$4,816,352	\$82,227	\$37,297	\$3,395,249	\$3,606,056	\$8,195	\$3,788	\$16,262,459	\$9,074,475	\$25,336,934



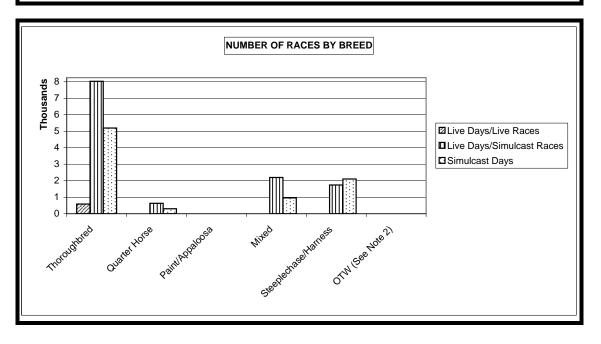
#### OKLAHOMA HORSE RACING COMMISSION STATISTICAL REPORT OF OPERATIONS REMINGTON PARK - THOROUGHBRED RACE MEETING NET WAGERED BY BREED AUGUST 6, 2004 THROUGH DECEMBER 5, 2004

	Live Days Live Simulcast Races Races		Simulcast Days			Grand Total
Thoroughbred	\$5,061,948	\$6,192,545	\$2,737,870	\$5,061,948	\$8,930,415	\$13,992,363
Quarter Horse	0	504,091	151,725	0	655,816	655,816
Paint/Appaloosa	0	0	0	0	0	0
Mixed	0	837,613	303,842	0	1,141,455	1,141,455
Steeplechase/Harness	0	262,818	210,007	0	472,825	472,825
OTW (See Note 2)	610,982	4,853,649	3,609,844	610,982	8,463,493	9,074,475
	<b>^-</b> •-• •••	<b>*</b> • • • • • • • • • • • • • • • • • • •	<b>^</b> =	<b>^- ^-</b>	<b>*</b> * * * * * * * * * * * * * * * * * *	<b>*</b>
NET WAGERED	\$5,672,930	\$12,650,716	\$7,013,288	\$5,672,930	\$19,664,004	\$25,336,934



#### OKLAHOMA HORSE RACING COMMISSION STATISTICAL REPORT OF OPERATIONS REMINGTON PARK - THOROUGHBRED RACE MEETING NUMBER OF RACES BY BREED AUGUST 6, 2004 THROUGH DECEMBER 5, 2004

	Live Days Live Simulcast Races Races		Live Simulcast Simulcast Live		Total Simulcast Races	Grand Total
					'	
Thoroughbred	589	8,029	5,194	589	13,223	13,812
Quarter Horse	0	632	299	0	931	931
Paint/Appaloosa	0	0	0	0	0	0
Mixed	0	2,196	958	0	3,154	3,154
Steeplechase/Harness	0	1,740	2,107	0	3,847	3,847
OTW (See Note 2)	0	0	0	0	0	0
NUMBER OF RACES	589	12,597	8,558	589	21,155	21,744



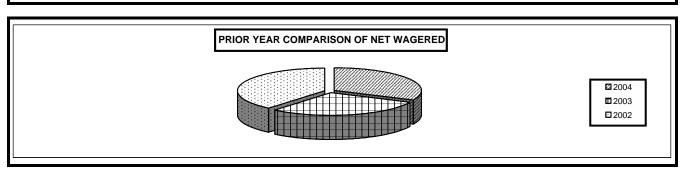
#### OKLAHOMA HORSE RACING COMMISSION STATISTICAL REPORT OF OPERATIONS REMINGTON PARK - THOROUGHBRED RACE MEETING OTHER STATISTICAL INFORMATION AUGUST 6, 2004 THROUGH DECEMBER 5, 2004

	Live Days (See Note 5 )	Simulcast Days (See Note 5)	Race Meeting Totals/Averages
Net Wagered	\$18,323,646	\$7,013,288	\$25,336,934
Attendance	103,289	9,484	112,773
Average Daily Attendance	1,589	166	924
Number of Race Days	65	57	122
Average Daily Handle	281,902.25	123,040.14	207,679.79
Average Daily Wagered			
Per Capita	\$177.40	\$739.49	\$224.67
LIVE RACES			
Average Wagered Per Race:			
Thoroughbred	\$8,594.14	\$0.00	\$8,594.14
Quarter Horse	\$0.00	\$0.00	\$0.00
Paint/Appaloosa	\$0.00	\$0.00	\$0.00
Mixed	\$0.00	\$0.00	\$0.00
Steeplechase/Harness	\$0.00	\$0.00	\$0.00
OTW	\$1,037.32	\$0.00	\$1,037.32
Average Races Per Day			
Thoroughbred	9.06	0.00	9.06
Quarter Horse	0.00	0.00	0.00
Paint/Appaloosa	0.00	0.00	0.00
Mixed	0.00	0.00	0.00
Steeplechase/Harness	0.00	0.00	0.00
OTW	9.06	0.00	9.06
SIMULCAST RACES			
Average Wagered Per Race:			
Thoroughbred	\$771.27	\$527.12	\$675.37
Quarter Horse	\$797.61	\$507.44	\$704.42
Paint/Appaloosa	\$0.00	\$0.00	\$0.00
Mixed	\$381.43	\$317.16	\$361.91
Steeplechase/Harness OTW	\$151.04	\$99.67 \$434.84	\$122.91 \$400.07
OTW	\$385.30	\$421.81	\$400.07
Average Races Per Day			
Thoroughbred	123.52	91.12	108.39
Quarter Horse	9.72	5.25	7.63
Paint/Appaloosa	0.00	0.00	0.00
Mixed	33.78	16.81	25.85
Steeplechase/Harness	26.77	36.96	31.53
OTW	193.80	150.14	173.40
Federal Income Tax Withheld	\$25,109	\$13,848	\$38,957
State Income Tax Withheld	\$4,012	\$2,213	\$6,225

## OKLAHOMA HORSE RACING COMMISSION STATISTICAL REPORT OF OPERATIONS

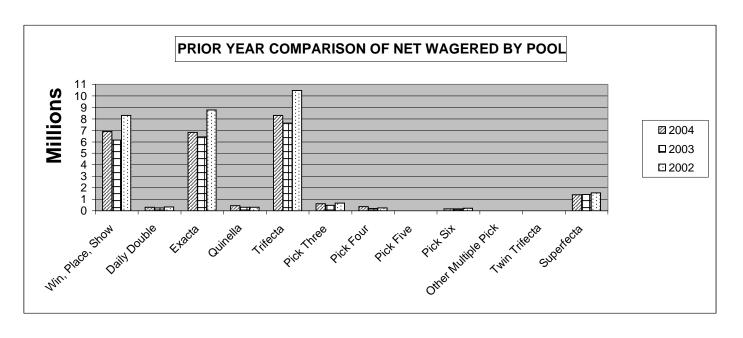
# REMINGTON PARK - THOROUGHBRED RACE MEETING PRIOR YEAR COMPARISON-DISTRIBUTION SUMMARY OF NET WAGERED AUGUST 6, 2004 THROUGH DECEMBER 5, 2004

	2004	2003	2002	2004 to 2003 Increase (Decrease)	% Change	2003 to 2002 increase (Decrease)	% Change
NET WAGERED	\$25,336,934	\$23,000,672	\$30,938,947	\$2,336,262	10%	-\$7,938,275	-26%
COMMISSIONS:							
Licensee	2,494,392.60	2,211,664.15	3,026,217.24	282,728.45	13%	-814,553.09	-27%
Purses	2,180,093.12	1,965,408.43	2,666,868.28	214,684.69	11%	-701,459.85	
Host Track	664.019.96	601,884.53	814.573.41	62.135.43		-212,688.88	
State Tax	573,379.15	517,973.01	710,616.10	55,406.14		-192,643.09	-27%
County Tax (See Note 4)	40,835.14	25,627.16	52,107.54	15,207.98	59%	-26,480.38	-51%
City Tax (See Note 4)	40,835.14	25,627.16	52,107.54	15,207.98	59%	-26,480.38	-51%
State Auditor	20,184.57	18,709.58	25,046.93	1,474.99	8%	-6,337.35	-25%
Breeding Development Fund							
Special Account	27,912.29	23,325.30	33,625.94	4,586.99	20%	-10,300.64	-31%
OTHERS:							
Breakage	123,229.42	115,403.25	148,803.99	7,826.17	7%	-33,400.74	-22%
Unclaimed Tickets	0.00	0.00	0.00	0.00	0%	0.00	0%
TOTAL COMMISSIONS AND							
OTHERS	6,164,881.39	5,505,622.57	7,529,966.97	659,258.82	12%	-2,024,344.40	-27%
TOTAL COMMISSIONS RECEIVED FROM GUEST							
FACILITIES	711,906.47	605,006.36	885,133.49	106,900.11	18%	-280,127.13	-32%
NET PAID TO THE PUBLIC	\$19,883,959.08	\$18,100,055.79	\$24,294,113.52	\$1,783,903.29	10%	-\$6,194,057.73	-25%



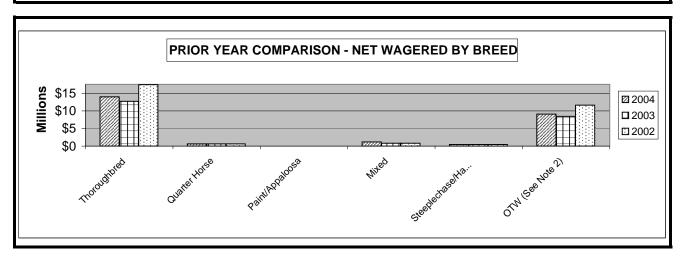
#### OKLAHOMA HORSE RACING COMMISSION STATISTICAL REPORT OF OPERATIONS REMINGTON PARK - THOROUGHBRED RACE MEETING PRIOR YEAR COMPARISON-NET WAGERED BY POOL AUGUST 6, 2004 THROUGH DECEMBER 5, 2004

	2004	2003	2002	2004 to 2003 Increase (Decrease)	% Change	2003 to 2002 increase (Decrease)	% Change
Win, Place, Show	\$6,919,233	\$6,149,429	\$8,311,798	\$769,804	13%	-\$2,162,369	-26%
Daily Double	299,249	256,782	347,155	42,467	17%	-90,373	-26%
Exacta	6,829,050	6,419,647	8,785,150	409,403	6%	-2,365,503	-27%
Quinella	446,585	292,565	314,170	154,020	53%	-21,605	-7%
Trifecta Pick Three	8,302,085	7,633,915	10,474,563	668,170	9%	-2,840,648	-27%
	609,696	476,958	679,817	132,738	28%	-202,859	-30%
Pick Four	351,771	203,162	241,215	148,609	73%	-38,053	-16%
Pick Five	0	0	0	0	0%	0	0%
Pick Six	176,080	154,523	220,777	21,557	14%	-66,254	-30%
Other Multiple Pick	0	0	0	0	0%	0	0%
Twin Trifecta Superfecta	1,348	3,711	4,003	-2,363	-64%	-292	-7%
	1,401,837	1,409,980	1,560,299	-8,143	-1%	-150,319	-10%
	.,,	.,,	.,223,200	2,1.10	.,,		1270
NET WAGERED	\$25,336,934	\$23,000,672	\$30,938,947	\$2,336,262	10%	-\$7,938,275	-26%



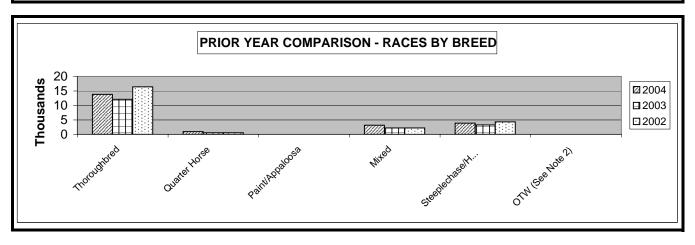
#### OKLAHOMA HORSE RACING COMMISSION STATISTICAL REPORT OF OPERATIONS REMINGTON PARK - THOROUGHBRED RACE MEETING PRIOR YEAR COMPARISON-NET WAGERED BY BREED AUGUST 6, 2004 THROUGH DECEMBER 5, 2004

	2004	2003	2002	2004 to 2003 Increase (Decrease)	% Change	2003 to 2002 increase (Decrease)	% Change
Thoroughbred	\$13,992,363	\$12,658,140	\$17,412,665	\$1,334,223	11%	-\$4,754,525	-27%
Quarter Horse	655,816	653,199	595,507	2,617	0%	57,692	10%
Paint/Appaloosa	0	9,546	0	-9,546	-100%	9,546	100%
Mixed	1,141,455	806,799	831,956	334,656	41%	-25,157	-3%
Steeplechase/Harness	472,825	420,388	488,544	52,437	12%	-68,156	-14%
OTW (See Note 2)	9,074,475	8,452,600	11,610,275	621,875	7%	-3,157,675	-27%
NET WAGERED	\$25,336,934	\$23,000,672	\$30,938,947	\$2,336,262	10%	-\$7,938,275	-26%



#### OKLAHOMA HORSE RACING COMMISSION STATISTICAL REPORT OF OPERATIONS REMINGTON PARK - THOROUGHBRED RACE MEETING PRIOR YEAR COMPARISON-RACES BY BREED AUGUST 6, 2004 THROUGH DECEMBER 5, 2004

	2004	2003	2002	2004 to 2003 Increase (Decrease)	% Change	2003 to 2002 increase (Decrease)	% Change
Thoroughbred	13,812	12,106	16,388	1,706	14%	-4,282	-26%
Quarter Horse	931	544	559	387	71%	-15	-3%
Paint/Appaloosa	0	1	0	-1	-100%	1	100%
Mixed	3,154	2,220	2,235	934	42%	-15	-1%
Steeplechase/Harness	3,847	3,285	4,317	562	17%	-1,032	-24%
OTW (See Note 2)	0	0	0	0	0%	0	0%
NET WAGERED	21,744	18,156	23,499	3,588	20%	-5,343	-23%



#### OKLAHOMA HORSE RACING COMMISSION STATISTICAL REPORT OF OPERATIONS REMINGTON PARK - THOROUGHBRED RACE MEETING PRIOR YEAR COMPARISON-RACES BY BREED AUGUST 6, 2004 THROUGH DECEMBER 5, 2004

	2004	2003	2002	2004 to 2003 Increase	%	2003 to 2002 increase	%
				(Decrease)	Change	(Decrease)	Change
Net Wagered	\$25,336,934	\$23,000,672	\$30,938,947	\$2,336,262	10.16%	-\$7,938,275	-25.66%
Attendance	112,773	94,942	131,674	17,831	18.78%	-36732	-27.90%
Average Daily Attendance	924.37	753.51	1,028.70	170.86	22.68%	-275.20	-26.75%
Number of Race Days	122	126	128	-4	-3.17%	-2	-1.56%
Average Daily Handle	\$207,679.79	\$182,545.02	\$241,710.52	\$25,134.77	13.77%	-\$59,165.51	-24.48%
Average Daily Wagered Per Capita	\$224.67	\$242.26	\$234.97	-\$17.59	-7.26%	\$7.29	3.10%
LIVE RACES Average Wagered Per Race:							
Thoroughbred	\$8,594.14	\$8,485.19	\$10,068.11	\$108.95	1.28%	-\$1,582.92	0.00%
Quarter Horse	\$0.00	\$5,761.75	\$0.00	-\$5,761.75	-100.00%	\$5,761.75	100.00%
Paint/Appaloosa	\$0.00	\$0.00	\$0.00	\$0.00	0.00%	\$0.00	0.00%
Mixed	\$0.00	\$0.00	\$0.00	\$0.00	0.00%	\$0.00	0.00%
Steeplechase/Harness OTW	\$0.00 \$1,037.32	\$0.00 \$1,035.26	\$0.00 \$1,267.66	\$0.00 \$2.06	0.00% 0.20%	\$0.00 -\$232.40	0.00% -18.33%
Average Races Per Day							
Thoroughbred	9.06	6.14	8.06	2.92	47.56%	-1.92	0.00%
Quarter Horse	0.00	0.05	0.00	-0.05	-100.00%	0.05	100.00%
Paint/Appaloosa	0.00	0	0.00	0	0.00%	0	0.00%
Mixed	0.00	0	0.00	0	0.00%	0	0.00%
Steeplechase/Harness	0.00	0	0.00	0	0.00%	0	0.00%
OTW	9.06	6.19	8.06	2.87	46.37%	-1.87	-23.20%
SIMULCAST RACES Average Wagered Per Race:							
Thoroughbred	\$675.37	\$723.10	\$736.83	-\$47.73	-6.60%	-\$13.73	-1.86%
Quarter Horse	\$704.42	\$1,166.95	\$1,065.31	-\$462.53	-39.64%	\$101.64	9.54%
Paint/Appaloosa	\$0.00	\$9,546.00	\$0.00	-\$9,546.00	-100.00%	\$9,546.00	100.00%
Mixed	\$361.91 \$4.22.04	\$363.43	\$372.24	-\$1.52	-0.42%	-\$8.81	-2.37%
Steeplechase/Harness OTW	\$122.91 \$400.07	\$127.98 \$449.19	\$113.17 \$485.36	-\$5.07 -\$49.12	-3.96% -10.94%	\$14.81 -\$36.17	13.09% -7.45%
	ψ.ισσισ.	ψσσ	ψ.00.00	<b>V.O</b>		φσ	
Average Races Per Day							
Thoroughbred	108.39	92.09	123.57	16.3	17.70%	-31.48	-25.48%
Quarter Horse	7.63	4.29	4.37	3.34	77.86%	-0.08	-1.83%
Paint/Appaloosa Mixed	0.00 25.85	0.01 17.62	0.00 17.46	-0.01 8.23	-100.00% 46.71%	0.01 0.16	0.00% 0.92%
Steeplechase/Harness	31.53	26.08	33.73	5.45	20.90%	-7.65	-22.68%
OTW	173.40	140.08	179.12	33.32	23.79%	-39.04	-21.80%
Federal Income Tax Withheld	\$38,957.00	\$49,895.00	\$51,184.00	-\$10,938.00	-21.92%	-\$1,289.00	-2.52%
State Income Tax Withheld	\$6,225.00	\$9,391.00	\$7,567.00	-\$3,166.00	-33.71%	\$1,824.00	24.10%

### **ENDNOTES**

#### NOTE 1

Handle for guest facilities are not considered a part of the total net wagered. Intrastate guest commissions are also reported as a Host payment from another in-state racing facility.

#### NOTE 2

Wagers and number of races placed at OTW sites are not available by breed at this time.

#### **NOTE 3**

2004 unclaimed tickets will be reported in the year-end report for all tracks.

#### **NOTE 4**

City and County tax amounts represent both live and simulcast races.

#### NOTE 5

Race day number totals, net wagered and attendance, is a compilation of on-track and OTW amounts. Therefore, care must be taken when interpreting and analyzing averages.

**APPALOOSA HORSE RACING** The form of horse racing in which each participating horse is an Appaloosa registered with the Appaloosa Horse Club or any successor organization and mounted by a Jockey.

**ARABIAN HORSE RACING** The form of horse racing in which each participating horse is an Arabian registered with the Arabian Horse Club Registry of America and approved by the Arabian Horse Racing Association of America or any successor organization, mounted by a Jockey, and engaged in races on the flat over a distance of not less then one-quarter (1/4) mile or more than four (4) miles.

**ATTENDANCE** Attendance at licensed Oklahoma wagering sites as reported by individual associations or fairs.

**BREEDING DEVELOPMENT FUND SPECIAL ACCOUNT (B.D.F.S.A.)** All monies received by the Commission for deposit in the fund as revenue received from commissions on exotic wagering as determined by Oklahoma Statutes.

**BREAKAGE** The odd cents by which the amount payable on each dollar wagered exceeds a multiple of ten cents.

**COMMISSIONS** Takeout or monies withheld from pari-mutuel wagering as prescribed by Oklahoma Statutes.

**EXOTIC POOLS** Means the total wagers under the pari-mutuel system on the finishing position of two or more horses on one race or on the finishing position on one or more horses for two or more races.

**GUEST FACILITY** An association authorized by the Commission to offer, sell, cash, redeem, or exchange pari-mutuel tickets on races being run at a host association.

**HOST TRACK** An association conducting a licensed pari-mutuel meeting from which authorized contests or entire performances are simulcast.

**INTERSTATE** Refers to between states, i.e. Wagering conducted by a betting system outside the State of Oklahoma on the results of one or more races running at an Oklahoma host association.

**INTRASTATE** Refers to within the State, i.e. The exchange of live racing programs between any

Oklahoma racing associations for the purpose of wagering.

**LICENSEE** A pari-mutuel organization granted a license by the Oklahoma Horse Racing Commission to conduct pari-mutuel racing.

**LOCAL TAX (CITY/COUNTY)** Additional takeout designated for distribution to local municipalities. Local municipalities receive a distribution of total monies wagered at an off-track wagering facility as designated by law.

**NET PAID TO PUBLIC** Winnings from pari-mutuel wagers returned to the public.

**NET WAGERED** The Net Wagered column includes all common pool wagering accepted by Oklahoma organizational licenses on live and simulcast races.

**OFF-TRACK WAGERING (OTW)** Any organization licensee shall file with the Oklahoma Horse Racing Commission its plan to conduct pari-mutuel wagering at a facility or facilities located outside the organization licensee's racing enclosure.

**OKLAHOMA BRED PROGRAM** An accredited Oklahoma-Bred horse shall mean an Arabian, Appaloosa, Quarter, Paint, Pinto, Thoroughbred, and any other breed not otherwise specified in the Act, and which meets certain requirements.

**ON-TRACK** Refers to activity at the host track facility.

**PAINT HORSE RACING** The form of horse racing in which each participating horse is a Paint horse registered with the American Paint Horse Association or any successor organization and mounted by a Jockey.

**PARI-MUTUEL** A form of wagering on the outcome of horse races whereby wagers are placed into wagering pools; win, place, show, or other pools designating the finishing position of two or more horses in a race or races. When the outcome of the race or races has been declared official, wagers comprising each pool are distributed as winnings less the amounts retained as takeout: licensee, purses, host, etc.

**PARI-MUTUEL SYSTEM OF WAGERING** A form of wagering on the outcome of horse races in which those who wager purchase tickets of various denominations on a horse or horses.

**PARI-MUTUEL TAX** Tax portion of monies wagered retained by the State of Oklahoma from parimutuel wagering.

**PER CAPITA** Per capita, total wagers divided by total attendance.

**PINTO HORSE RACING** The form of horse racing in which each participating horse is a Pinto horse registered with the Pinto Horse Association of American, Inc., or any successor organization and mounted by a Jockey.

**PURSES** Portion of the takeout retained by horsemen from pari-mutuel wagering as determined by Oklahoma Statutes.

**QUARTER HORSE RACING** The form of horse racing in which each participating horse is a Quarter Horse registered with the American Quarter Horse Association or any successor organization, mounted by a Jockey, and engaged in a race on the flat.

**RACE DAY** A day during which horse races are conducted.

**RACE MEETING** The entire period of time not to exceed twenty (20) calendar days separating any race days for which an organization license has been granted to a person by the Commission to hold horse racing where a pari-mutuel system of wagering is conducted.

**SIMULCAST** Means audio-visual transmission of a race meeting to off-track betting systems for the purpose of accepting wagers on the results of horse racing events. May include the transmission of pari-mutuel wagering odds, amounts wagered and the payoffs of such events, and other horse racing programming relating to the race horses or participants.

**SIMULCAST DAYS** Days when the organization licensee is not conducting live racing, the licensee may accept wagers on the results of not more than six out-of-state full racing programs.

**STATE AUDITOR FEE** The State Auditor and Inspector receives one-tenth of one percent (1/10th of 1%) of total monies wagered at the racing enclosure on out-of-state simulcast races as well as OTW facilities on all races.

**THOROUGHBRED HORSE RACING** The form of horse racing in which each participating horse is a Thoroughbred horse registered with The Jockey Club or any successor organization, mounted by a Jockey, and engaged in races on the flat.

**UNCLAIMED TICKETS** Tickets must be cashed within sixty (60) days after their purchase. Any unclaimed proceeds will be deposited into the Oklahoma Breeding Development Fund Special Account on a calendar quarterly basis.

WIN, PLACE, SHOW (WPS) The total wagers under the pari-mutuel system on any horse in a particular race to finish first, second, or third.